



EDGE
LIGHTING

EMTEQ AQUADISC

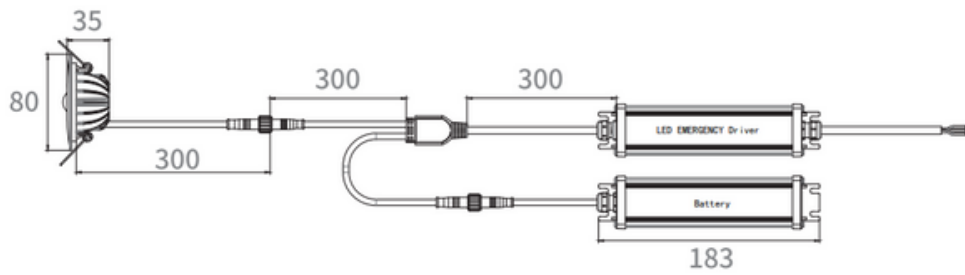
Designed for wet applications, the Aquadisc is waterproof and recessed in suspended ceilings for compliance without clutter. Self-test as standard with long lasting lithium batteries for peace of mind.



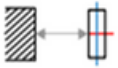

TECHNICAL INFORMATION

Installation	Recessed (R)
Body Colour	Black (B) or Silver (S)
Dimensions	Ø80mm x 35mm
Lumen Output	250lm (2W)
Discharge Duration	3 Hours
Test Mode	Auto Test (AT) or DALI Emergency (EMD)
Optical Distribution	Open Area (OA)
Ingress Protection	IP65
Battery Type	LiFePO4 6.4V 1500mAh
Legends Supplied	-
Accessories	-

DIMENSIONS



SPACING TABLE GUIDE (ROUND LENS)

Height (m)		
2	5.4	11.5
2.5	6	12.9
3	6.5	14.1
3.5	6.8	15
4	7.2	15.9
4.5	7.3	16.6
5	7.7	17.3

PRODUCT CODE

EMAQUA/R/S/250LM/AT/OA/65

Emteq Aquadisc, recessed, silver finish, 250 lumens, automatic test, open area, IP65 rated

SPECIFICATIONS MAY BE ALTERED WITHOUT ADVANCE NOTICE.



Contact us for more information

☎ 020 8687 0190

✉ sales@edgelighting.co.uk



EDGE
LIGHTING

EDGELIGHTING.CO.UK